



"Take me South, or let me find it myself."


Lord Alfred Tennyson




"Perchance to dream you still beside me, my fancy fled to the South again."




Welcome aboard a true sea-going mastery of world-cruising elegance built by Rossinavi. In 2008 SOUTH won the design award for 50m+ vessels in Cannes.



Enjoy a five star service and luxury, the romance of a cruise and the fun of an exotic island resort. SOUTH carries up to 12 guests in 6 luxurious private staterooms, each with a suite's worth of amenities.



MAIN DECK: extensive al-fresco lounge on the aft deck, with panoramic view and comfortable seating, compagnion way with lateral access to sea and main salon accessed by a double glass door.



MAIN SALON: It is a favorite gathering place with wooden floor and design furniture, inviting sofas and clear but sheltered view of the sea.



MASTER STATEROOM: located on the Main Deck, full beam, with office, walk-in closet and large en suite bathroom.




VIP CABIN: with en suite bathroom is adjacent to the Master Cabin, on the Main Deck foreward. Located on the Lower Deck are 2 queen and 2 twin en suite cabins.



UPPER DECK: aft deck with awning and dining for 12, lounge area and formal dining table, Portuguese Bridge with table for 10, Pantry, and separate video/meeting room located aft of the Bridge.



The decor of SOUTH originates in the idea of creating a life space full of comfort, using high quality materials combined with a choice of colors that are pleasant and welcoming.



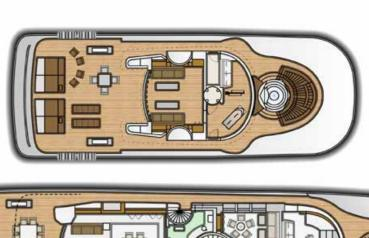
SUN DECK: extensive aft deck with large sun-tan areas, Jacuzzi and Gym.
Side passerelle and main entrance, foyer and a large glass lift, serving the four decks, right from the Lower Deck up to the Sun Deck.



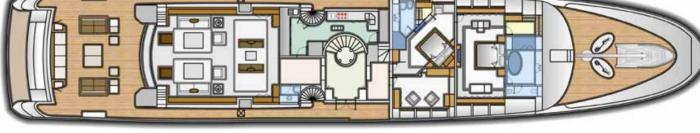
The Sun Deck lounge with entertainment center, located in between the aft deck and the Gym is decorated with modern design furniture.

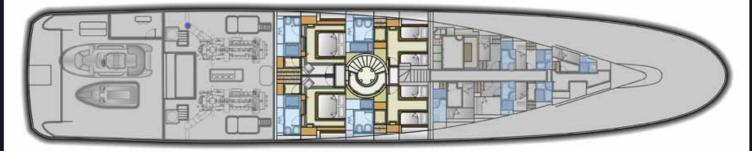


Length:	53.20m (174' 6")
Beam:	10.00m (32' 9")
Draft:	3.00m (9' 10")
Year Built:	2008
Builder:	Rossinavi
Interior Designer:	Off. Italiana Design
Naval Architect:	Alessandro Cusumano
Engines:	CAT modello 3516B
	2200 HP 1800 RPM
Generators:	2 x 148 KW Caterpillar
	1 x 86 KW Caterpillar
	1 x 51 KW Caterpillar
Cruising Speed:	16 knots
Range:	3500 nm
Fuel Consumption:	550 Litres/Hr
ACCOMMODATION Number of Cabins:	6
Cabin Configuration:	4 Double, 2 Twin
Number of Beds:	8
Bed Configuration:	2 Pullman, 1 King,
<u> </u>	3 Queen, 4 Single
Guests:	12 Sleeping, 12 Cruising
Total Crew:	12
TENDERS & TOYS	
Tenders:	1 x Castoldi jet 23 feet
	1 x Novamarine HD drive Jet 5.10m
	1 x Rescue boat
Toys:	2 jet ski Yamaha VX Deluxe 4 strokes
	Sail boat laser, 2 canoe, 2 bicycles
	2 scooters, 1 windsurf
	Waterski and Wakeboard
	Infloatables (Banana and Ring)
	: / A&B Photo Design - Deck Plans by Hubert Wilk Crew for their fantastic help, hospitality and patience,











ISOUTH